

Rutgers University GSE New Brunswick -CEAS

Certificate of Eligibility with Advanced Standing

The goal of this report is to share the available state data on novice teachers that this Educator Preparation Provider (EPP) recommended for certification. To create the report, the New Jersey Department of Education (NJDOE) has synthesized data from multiple sources. A list of these sources is available at the end of this report. Unless otherwise indicated, the data used in this report represents a one year cohort of teachers who earned a Certificate of Eligibility with Advanced Standing (CEAS) in the 2020-2021 school year who may have been employed in the 2022-2023 school year in a New Jersey public school. For additional details see further explanation in the glossary on the last page.

This report provides information in the following key areas:



Provider Profile

Information that applies to all teacher preparation programs at the institution such as mission and location.



Certified Completer Demographic Information

Demographic information about candidates who completed a program at this institution and earned a teacher certification in New Jersey.



Certification Assessment Results

Data about program completer performance on required licensure assessments.



Full Time Employment Outcomes and Compensation

Data about certified program completer performance on licensure assessments.



Evaluation Results and Impact Data

Evaluation data for certified program completers from the 2020-21 school year employed in the 2021-22 school



2023



Rutgers University GSE New Brunswick - CEAS

CEAS

Certificate of Eligibility with Advanced Standing

2023



Provider Profile

Information that applies to all teacher preparation programs at the institution such as mission and location.

Mission^{1a}:

The Rutgers New Brunswick Graduate School of Education Educator Preparation Program (RU-GSE-EPP) develops teachers committed to excellence, equity, and social justice in their teaching practice. This diverse generation of teachers are prepared according to the highest standards and with the skills and dispositions to both teach and advocate for all students, and to learn from students and communities. Teachers prepared at Rutgers GSE-EPP critically analyze the social politics of urban, rural, and suburban schools and use that analysis to advocate for each other, their students, and the families that they serve as they identify and engage in the most effective instructional practices based upon deep knowledge of both their students and of the subject matter that they teach. RU- GSE-EPP candidates benefit from working with renowned faculty and gain real-world experience with carefully selected mentor teachers in partner schools serving economically, racially, ethnically, and linguistically diverse communities in New Jersey. To cultivate the unique set of skills for success in our nation's increasingly diverse schools, candidates do their clinical work in school and community-based placements in urban partner districts that are part of the GSE - Community School Partnership Network (GSE-CSPN). Principles undergirding the design of Rutgers Urban and Social Justice Teacher Education Program include preparing candidates to: (1) Develop meaningful understandings of diverse students, their experiences, and communities, along with the social, economic, historical and political dimensions of urban settings and schools; (2) Effectively teach diverse students, including those from historically marginalized linguistic, cultural and economic backgrounds; (3) Identify and disrupt instances of discrimination and marginalization, and develop their students' critical and active citizenship capacities; (4) Balance constructivist, student-centered approaches with explicit instruction and scaffolding; (5) Deeply understand their disciplines, research-based best practices, and student learning in their disciplines; and (6) Be caring, competent, rigorous and reflective practitioners.



Rutgers University GSE New Brunswick - CEAS

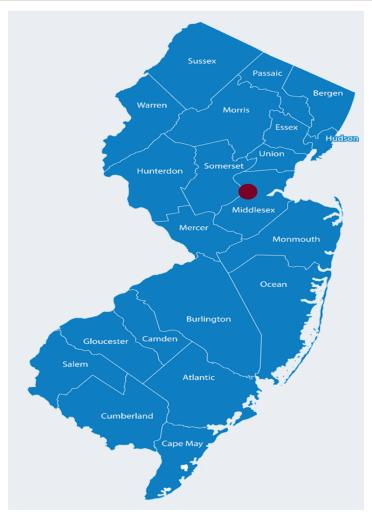
2023

Certificate of Eligibility with Advanced Standing



Provider Profile

Information that applies to all teacher preparation programs at the institution such as mission and location.



Address: 10 Seminary Place, New Brunswick, NJ 08901

Website: https://gse.rutgers.edu

This Provider has 19 Partnerships² with NJ schools or districts and is accredited³.

Financial Aid Options:

- AmeriCorps
- Federal Direct Loans
- Federal PELL Grants
- Federal Perkins
- Federal Work Study
- Law Enforcement Memorial Scholarship
- NJ Class Loans
- NJ Educational Opportunity Fund
- NJ Governors Industry
- ✓ NJ Governors Urban Scholarship
- NJ STARS
- NJ Survivor Tuition Benefits
- ✓ NJ Tuition Aid Grant (TAG)
- NJ WTC
- Title IV Financial Aid
- Other

² A partnership is a formal or informal agreement with a school or district where candidates can complete program requirements. Partnerships are provided by institution.

³ Teacher preparation programs are accredited at least every 7 years.

⁴ More information about financial aid options is available in the glossary at the end of this report.



Rutgers University GSE New Brunswick - CEAS

2023

Certificate of Eligibility with Advanced Standing



Certified Completer Demographic Information

Demographic information about candidates who completed a program at this institution and earned a teacher certification in New Jersey.







Completers with Multiple Certificates

Completers by Gender:

Female 81.6%

Male 18.4%



Rutgers University GSE New Brunswick - CEAS

2023

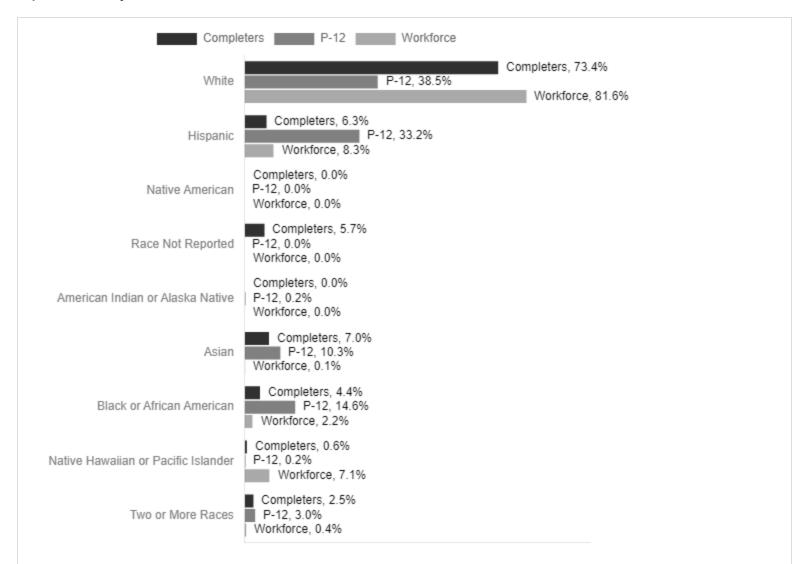
Certificate of Eligibility with Advanced Standing



Certified Completer Demographic Information

Demographic information about candidates who completed a program at this institution and earned a teacher certification in New Jersey.

Populations by Race:



^{*} Note: The NJDOE collects demographic data through NJSMART and TCIS. For more information see the glossary.



Rutgers University GSE New Brunswick - CEAS

2023

Certificate of Eligibility with Advanced Standing



Certification Assessment Results

Data about program completer performance on required licensure assessments.

Content Assessment Praxis II⁵ Results:

Traxis ii Results.							
Praxis II Test	Average Score for Certified Completers	Test Cut Score	State Average Scaled Score	State First- Time Pass Rate ⁷	State Overall Pass Rate ⁸	Provider First- Time Pass Rate ⁷	Provider Overall Pass Rate ⁸
Biology: Content Knowledge	*	152	164	80	100	100	100
Chemistry: Content Knowledge	*	152	160	86.7	100	100	100
Early Childhood Education	178	156	170	88.8	98.1	100	100
English Language Arts: Content Knowledge	183	167	177	75	95.6	90	100
General Science: Content Knowledge	*	152	164	69.4	93.9	100	100
Mathematics Subtest	182	157	177	82.5	99.1	91.2	98.2
Mathematics: Content Knowledge	*	160	167	52.8	91.7	71.4	100
Middle School English Language Arts	*	164	166	69.2	88.5	50	75
Middle School Mathematics	*	165	177	83.1	96.4	81.8	100
Middle School Science	*	150	166	87.5	97.5	100	100
Music: Content Knowledge	176	153	167	84.2	96	100	100
Physics: Content Knowledge	*	141	*	100	100	100	100
Reading and Language Arts	173	157	170	80	99.2	93	98.2

⁵ Praxis Core PRAXIS II is an assessment that meets the basic skills requirement for certification. This data is suppressed if the count of valid scores is less than 10.

⁷ First-Time Pass Rate is the percentage of certified program completes who passed the assessment on their first attempt.

⁸ Overall Pass Rate is the percentage of certified program completes who passed the assessment.



Rutgers University GSE New Brunswick - CEAS

Certificate of Eligibility with Advanced Standing

2023



Certification Assessment Results

Data about program completer performance on required licensure assessments.



Rutgers University GSE New Brunswick - CEAS

Certificate of Eligibility with Advanced Standing

2023



Full Time Employment Outcomes and Compensation

Data about certified program completer performance on licensure assessments.

2020-2021 Persistence⁷ Trend:



Of the **158**Certified Completers
from the **2020-2021 SY**



133 (84%) were employed as of the 2021-2022 SY

School Level:

95 (71.4%) of those employed completers maintained employment during the 2022-2023 SY with a median salary of \$62,349

District Level:

101 (75.9%) of those employed completers maintained employment during the 2022-2023 SY with a median salary of \$62,349

State Level:

113 (85.0%) of those employed completers maintained employment during the 2022-2023 SY with a median salary of \$62,349

2019-2020 Persistence⁷ Trend:



Of the 164
Certified Completers
from the 2019-2020 SY





129 (79%) were employed as of the 2020-2021 SY

School Level:

23 (17.8%) of those employed completers maintained employment during the 2021-2022 SY with a median salary of \$57,605

District Level:

67 (51.9%) of those employed completers maintained employment during the 2021-2022 SY with a median salary of \$59,000

State Level:

106 (82.2%) of those employed completers maintained employment during the 2021-2022 SY with a median salary of \$59,489

⁷ Candidates who continued with their employment at the school, district, or state level from one year to the next.

^{*} Note: The NJDOE collects demographic and salary data through NJSMART and TCIS. Salary data is suppressed if the average salary of Full Time Employed Teachers (FTE) in a region is less than \$30,000 and the count of FTE Teachers is greater than 0. If the count of FTE Teachers is 0, then N/A will appear in the cell. For more information see the glossary.



Rutgers University GSE New Brunswick - CEAS

2023

Certificate of Eligibility with Advanced Standing



Full Time Employment Outcomes and Compensation

Data about certified program completer performance on licensure assessments.

Employment by Certification Count:

Category	Count of Certified Individuals	Employed as of October 15, 2022	Percent Employed as Teachers
Candidate Earned One Certification	84	68	81.0%
Candidate Earned Two or More Certifications	74	65	87.8%
Candidate Earned One or More	158	133	84.2%

Employment by Certification Area:

Category	Count of Certified Individuals	Employed as of October 15, 2022	Percent Employed as Teachers
All Programs	158	133	84.2%
Elementary School	69	61	88.4%
Elementary School Teacher with Mathematics Specialization: in Grades 5 - 8	10	10	100.0%
Elementary School with Subject Matter Specialization: Language Arts- Literacy Specialization in Grades 5 - 8	4	4	100.0%
Elementary School with Subject Matter Specialization: Science in Grades 5 - 8	2	1	50.0%
Teacher of Biological Science	6	5	83.3%
Teacher of Chinese	2	1	50.0%
Teacher of Dance, Art, Music, or Theater	28	21	75.0%
Teacher of English	11	10	90.9%
Teacher of English as a Second Language	13	8	61.5%
Teacher of Italian	1	1	100.0%
Teacher of Mathematics	7	7	100.0%
Teacher of Physical Science	3	2	66.7%
Teacher of Physics	1	1	100.0%
Teacher of Preschool through Grade 3	10	9	90.0%
Teacher of Social Studies	18	16	88.9%

^{*} Note: The NJDOE collects demographic and salary data through NJSMART and TCIS. A candidate may be included in multiple employment counts if they have earned more than one certificate.



Rutgers University GSE New Brunswick - CEAS

2023

Certificate of Eligibility with Advanced Standing



Full Time Employment Outcomes and Compensation

Data about certified program completer performance on licensure assessments.

Employment by Certification Area:

Category	Count of Certified Individuals	Employed as of October 15, 2022	Percent Employed as Teachers
Teacher of Spanish	3	3	100.0%
Teacher of Students with	52	47	90.4%



Rutgers University GSE New Brunswick - CEAS

2023

Certificate of Eligibility with Advanced Standing



Full Time Employment Outcomes and Compensation

Data about certified program completer performance on licensure assessments.

Compensation by Region:

Category	Number of Teachers	Median Salary (all teachers)	Median Salary (employed program completers)
Central Region	73	\$62,349	\$62,336
Undefined Region	20	\$59,098	\$60,000
Southern Region	4	\$61,445	\$61,445
Northern Region	14	\$64.260	\$64.260

Employment by School Classification:

Category	Employed as of October 15, 2022	Percent Employed as Teachers	Percentage Employed Statewide
Not Classified	133	98.5%	97.1%
Targeted Support and Improvement ⁹	2	1.5%	1.6%
Comprehensive Support and Improvement ⁸	0	0.0%	1.3%

⁸ Comprehensive Support and Improvement - Overall Low Performing: Schools with a summative score in the bottom 5% of Title I schools or schools with a four-year graduation rate of 67% or less

⁹ Targeted Support and Improvement - Schools with one or more student group with a summative score that would be in the bottom 5% of Title I schools or schools with one or more students group that missed annual targets or standards for all indicators for two years in a row

^{*} Note: The NJDOE collects demographic and salary data through NJSMART and TCIS. A candidate may be included in multiple employment counts if they have earned more than one certificate. Information about regions is available in the glossary and information about school classification is available on the NJDOE website.



Rutgers University GSE New Brunswick - CEAS

2023

Certificate of Eligibility with Advanced Standing



Full Time Employment Outcomes and Compensation

Data about certified program completer performance on licensure assessments.

Employment by School Category:

Category	Employed as of October 15, 2022	Percent Employed as Teachers	Percentage Employed Statewide
Vocational	0	0.0%	0.1%
Charter	6	4.4%	5.1%
District	18	13.1%	14.1%
Other	113	82.5%	80.8%

^{*} Note: The NJDOE collects demographic and salary data through NJSMART and TCIS. A candidate may be included in multiple employment counts if they have earned more than one certificate. Information about school categories is available on the NJDOE website.



Rutgers University GSE New Brunswick - CEAS

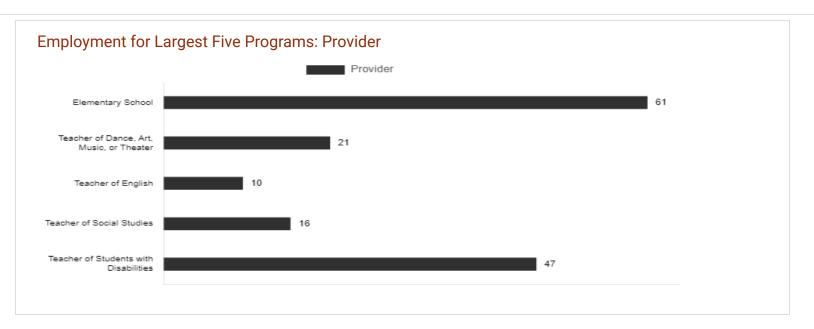
Certificate of Eligibility with Advanced Standing


2023



Full Time Employment Outcomes and Compensation

Data about certified program completer performance on licensure assessments.





^{*} Note: The NJDOE collects employment and certification data through NJSMART and TCIS. A candidate may be included in multiple employment counts if they have earned more than one certificate.



Rutgers University GSE New Brunswick - CEAS

Ineffective


2023


Certificate of Eligibility with Advanced Standing




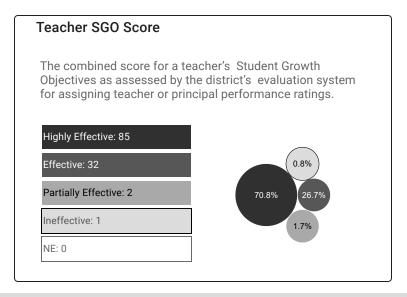
Evaluation Results and Impact Data

Evaluation data for certified program completers from the 2020-21 school year employed in the 2021-22 school year.









Note: Teachers classified as "NE (Not Evaluated)" are not included in the charts but are included in Counts.



Rutgers University GSE New Brunswick - CEAS

2023

Certificate of Eligibility with Advanced Standing



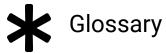
Term	Definition
Accreditation	Teacher preparation programs are accredited at least every 7 years. An institution that has a professional education unit and has completed successfully a review process by a national professional organization recognized by the Council on Higher Education Accreditation or approved by the Commissioner. The institution must meet State, professional, and institutional standards as determined by a review of its individual programs and overall capacity to prepare education professionals.
CEAS Educator Preparation Program	A program provided by an accredited higher education institution. This program primarily occurs prior to a candidate actively working under a provisional certificate.
Certificate of Eligibility with Advanced Standing (CEAS)	A certificate with lifetime validity issued to persons who have completed degree, academic study, applicable test requirements, and CEAS educator preparation programs for certification. The CEAS permits the applicant to seek and accept employment in positions requiring certification.
Comprehensive Support and Improvement	Overall Low Performing: Schools with a summative score in the bottom 5% of Title I schools or schools with a four-year graduation rate of 67% or less
Data Collection and Reporting	The New Jersey Department of Education (NJDOE) collects and aggregates the data used for this report from multiple sources. Suppression rules have been applied for the assessment, compensation, and evaluation data included in this report to prevent the identification of individuals and the disclosure of their personal information. The NJDOE collects: • Certification data from EPPs and individuals through the Teacher Certification Information System (TCIS), which contains all information regarding the certification status of teachers who have applied for and/or hold a New Jersey certification. • Employment and Compensation data from school districts through the staff-level Standards Measurement and Resource for Teaching (NJSMART) data system. • Higher Education data from the Office of the Secretary of Higher Education's (OSHE) Student Unit Record (NJSURE) system. OSHE collects data from Institutions of Higher Education (IHE's), but not all IHEs are required to submit data to the NJSURE database. Non-submitting institutions have been noted in the report. • Program level data from EPPs through the teacher preparation program approval process. • School level category data is calculated using growth and proficiency data. This data includes student assessment data, graduation rates, and student growth over time. • Student level demographic data from school districts through the student-level Standards Measurement and Resource for Teaching (NJSMART) data system. Educative Teacher Performance Assessment (edTPA) is the Commissioner-approved assessment measuring a candidate's ability to prepare a lesson, deliver instruction, and assess student learning. In June of 2014, regulations requiring teacher candidates to pass a performance assessment in order to gain licensure were adopted. In December of 2015 edTPA was selected as the Commissioner- approved assessment. On August 3, 2016 the State Board of Education voted to set the cut
	score on the Commissioner-approved performance assessment, edTPA. As of September 1, 2017, successful completion of the performance assessment will be required for all candidates seeking a Certificate of Eligibility with Advanced Standing (CEAS) and Certificate of Eligibility (CE) holders will be required to successfully complete the performance assessment before earning a standard certificate. A combination of scores (Student Growth Percentile (mSGP), teacher practice, and student growth objective) that provide a look into teacher
Evaluation	effectiveness.
Evaluation: Annual Summative Evaluation Rating	An annual evaluation rating that is based on appraisals of educator practice and student performance, and includes all measures captured in a teaching staff members evaluation rubric. The four summative performance categories are highly effective, effective, partially effective, and ineffective.
Evaluation: Student Growth Objective (SGO)	An academic goal that teachers and designated supervisors set for groups of students.
Evaluation: Student Growth Percentile (SGP)	A specific metric for measuring individual student progress on Statewide assessments by tracking how much a students test scores have changed relative to other students Statewide with similar scores in previous years.



Rutgers University GSE New Brunswick - CEAS

2023

Certificate of Eligibility with Advanced Standing



Term	Definition
Evaluation: Teacher Practice Score	Performance on a state-approved teacher practice instrument (e.g., Danielson, Marzano, et al.), which is used to gather evidence primarily through classroom observations.
Expired Assessments	When the State Board of Education adopts a resolution to replace a required PRAXIS II test, the replaced test becomes expired. In cases where an individual earns a passing score on the previously required test.
Financial Aid	 AmeriCorps – A national network of national service programs, made up of three primary programs that each take a different approach to improving lives and fostering civic engagement. Members commit their time to address critical community needs like increasing academic achievement, mentoring youth, fighting poverty, sustaining national parks, preparing for disasters, and more. Federal Direct Loans – Formerly known as Stafford Loans, the William D. Ford Federal Direct Subsidized and Unsubsidized Loans are available to help pay for educational expenses. Federal PELL Grants – The federal Pell Grant Program provides need-based grants to low-income undergraduate and certain post baccalaureate students to promote access to post secondary education. Federal Perkins – A Federal Perkins Loan is a low-interest loan for both undergraduate and graduate students in need that helps students finance the costs of postsecondary education. Federal Work Study – Federal Work-Study provides part-time jobs for undergraduate and graduate students with financial need, allowing them to earn money to help pay education expenses. The program encourages community service work and work related to the student's course of study. Law Enforcement Memorial Scholarship – The Law Enforcement Officer Memorial (LEOM) Scholarship benefits dependent children of NJ law enforcement officers killed in the line of duty. NJ Class Loans – The Higher Education Student Assistance Authority offers the NJ Class Family Loan for Higher Education to help students pay for college costs not already covered by other sources. NJ Educational Opportunity Fund – The Educational Opportunity Fund provides financial assistance and support services to students from educationally and economically disadvantaged backgrounds who attend institutions of higher education in the State of NJ. NJ Governors Industry – The Governor's Industry Vocations Scholarship (NJ-GW
Praxis II	Subject-specific assessments that measure a teaching candidate's content knowledge for the endorsement(s) sought.
Program Completer	Individuals who have successfully completed an approved teacher preparation program to earn certification in New Jersey.
Program Provider	The hosting organization for an educator preparation program.
Targeted Support and Improvement	Schools with one or more student group with a summative score that would be in the bottom 5% of Title I schools or schools with one or more students group that missed annual targets or standards for all indicators for two years in a row